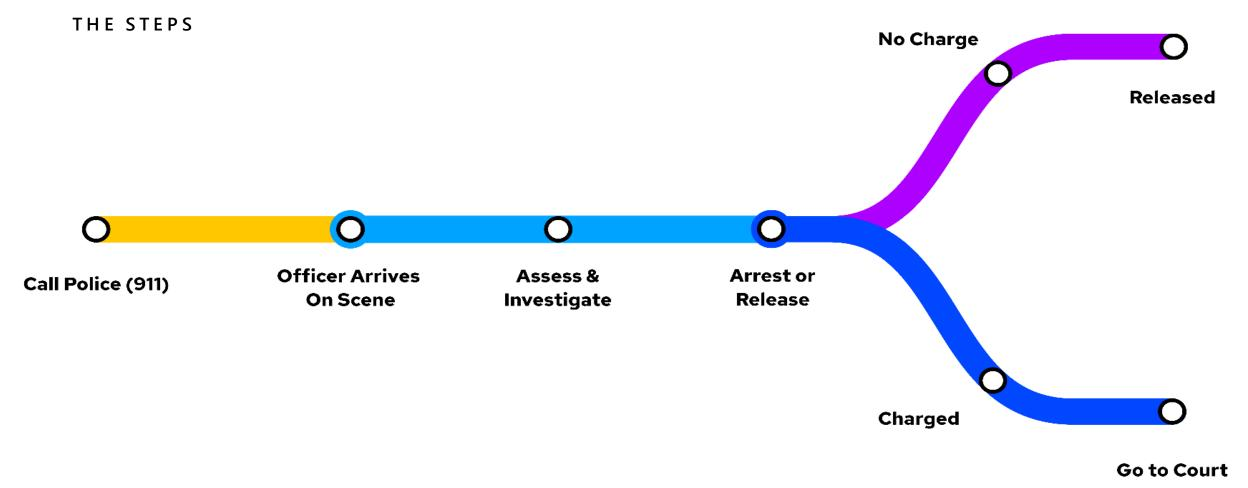


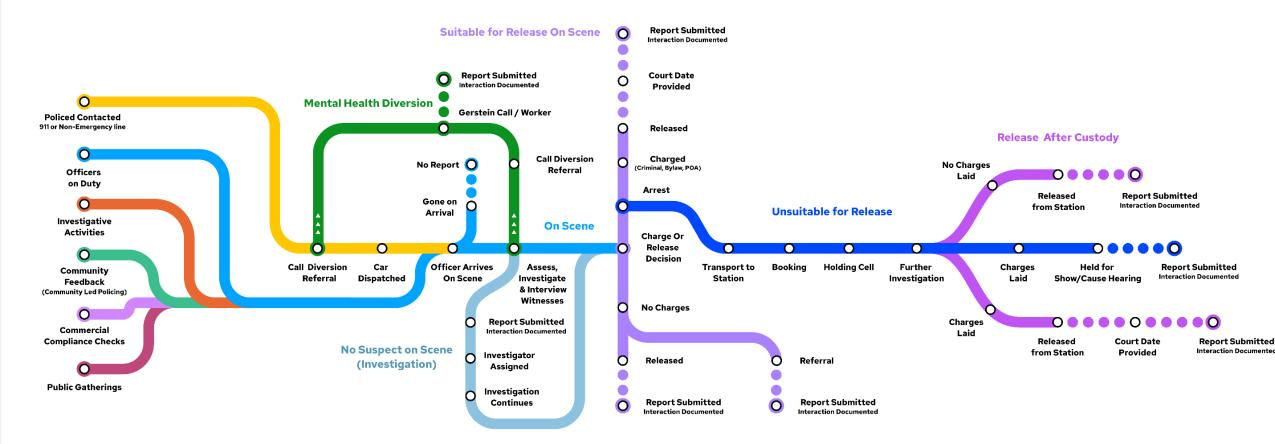
Policing Practices

How Policing Is Thought Of



How Policing Is Thought Of

THE STEPS





0

N

N

G

E.

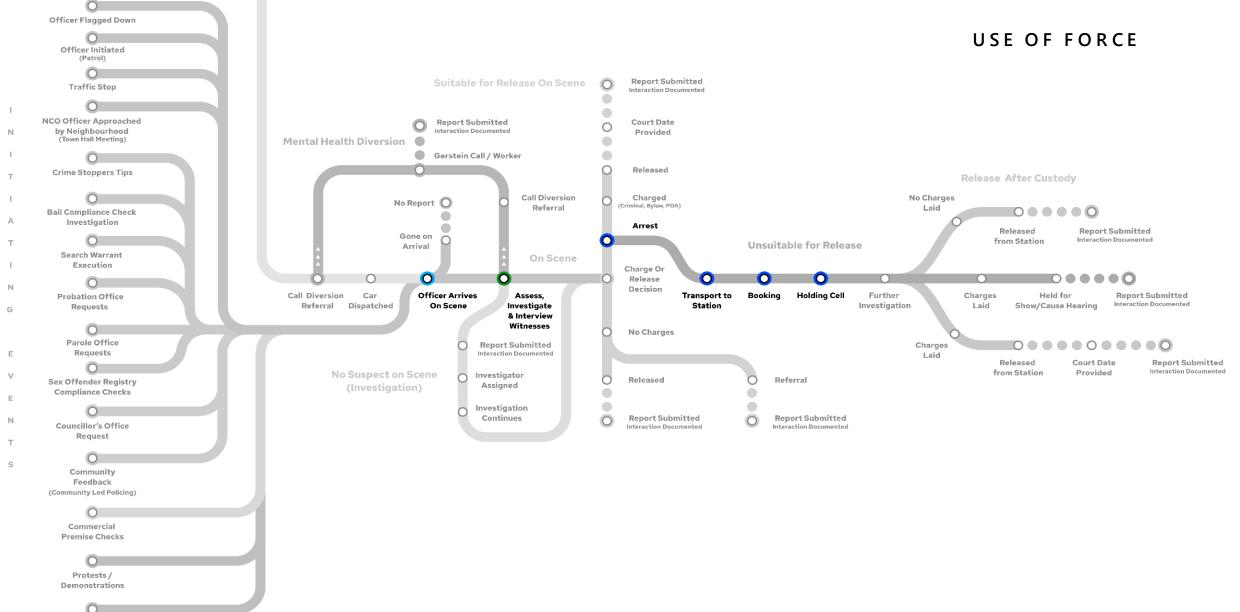
V

N

T

S

Demonstrations

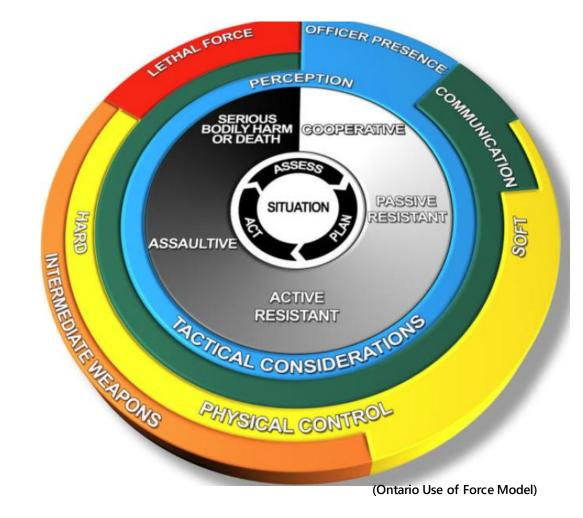


Police Contacted (911 or Non-Emergency line)

Ontario Use of Force Model

The Toronto Police Service is governed by Procedure 15-01 on how and when to use force.

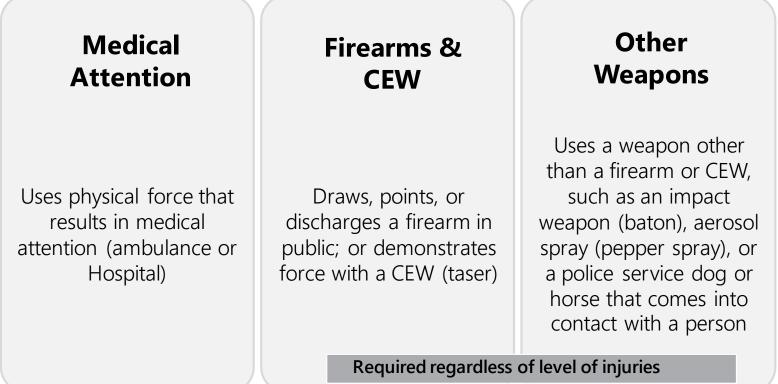
Officers use the Ontario Use of Force model to **continuously assess the situation** and select the **most reasonable option** for those circumstances as perceived at that point in time.



Use of Force Reporting

Police Services are required to submit a **Use of Force Report** to the Ministry of the Solicitor General whenever an officer:

Team reports, animal dispatches & accidental firearm discharges in a police facility are not included in this analysis



Collected Information

The Use of Force Report is a mandated form by the Ministry of the Solicitor General.

The Use of Force Report captures information about the interaction, including the type of incident officers responded to, the type of force used, if a weapon was perceived, and level of injuries.

Ontario Winistry of the Solicitor General			Use of Force Report Police Services Act				
Force Services Act Fields marked with an asterisk (*) are mandatory. Check more than one box in each section, where appropriate.							
Police Service *					Location Code (if appli	cable)	
Part A					I		
Date (yyyy/mm/dd) * Time Incident Commenced (24 hour) *				Time Incident T	Ferminated (24 hour) *		
Report Type * Individual Length of Service (years completed)				Rank			
Team Type of Team				Number of Police Officers Involved			
Type of Assignment*	_						
Drugs Foot Other (specify)	Patrol	General Patrol	Investigatio	n 🗌 Off-duty	Traffic		
Type of Incident *							
Alarm Break	k and Enter	Domestic Disturbance	e 🗌 Homicide	Other Dist	urbance		
Robbery Serio	us Injury	Suspicious Person	Traffic	Weapons	Call		
Other (specify)							
Police Presence at Time of Incident * Attire * Number of Se				bject(s) Involve	d in Incident*		
Alone	Civilian Clothes	Animal/No subject (e.g., unintentional discharge)					
Police Assisted (spe	ecify #)	Uniform		wo Three	Other (specify #)		
Perceived Subject Race * Type of Force Used *							
What race category best describes the subject(s)? (include all options used during incident and rank in sequence of use) (Select only one per subject)							
(concert only one per ou	1 2	3			Rank Was Force E		
Black					Yes	No	
East/Southeast Asian			osol Weapon		<u> </u>		
Indigenous	ΠĒ		pty Hand Techniq				
Latino	- H		pty Hand Techniq	ues – Soft	🗆		
Middle Eastern	님님	Fire	arm – discharged		🗆		
South Asian	님님	Fire	arm - pointed at p	person			
White	님님	Har	ndgun – drawn				
write			act Weapon - Ha	rd			
Impact Wea				ft	E		
				d energy weapor	<u> </u>	H	
less lethal							
		(sp	ecify)▼				
Reason for Use of For	rea t						
	Destroy an Anima		Prevent Commi	eeion of Offence	Prevent Escape		
Protect Public	Protect Self	Other (specify)					
				Distance * (between you and subject/animal at the time the decision was made to use force)			
	ds Discharged	decision was n	Animal 1 2 3				
Revolver			Less than 2 me	etres			
Rifle		2 to 3 metres					
Semi-automatic	3 to 5 metres						
Shotgun			5 to 7 metres				
Other (specify)▼			7 to 10 metres				

Creater than 10 matree

Use of Force & Weapons

In some situations, use of force may be necessary to protect members of the public and officers in incidents that may involve weapons, such as **responding to violent calls for service** or where **officers perceived weapons were present**.



Officers may be dispatched and respond to incidents as a result of a 911 call for service. Dispatchers must describe and record the nature of the type of call for service.

A **weapon** is any thing used, designed to be used, or intended for use in causing death or injury to any person, or for the purpose of threatening or intimidating any person.*

Weapons include, but are not limited to, firearms, sharp objects, and blunt instruments.

Highest Type of Force Used

Reporting officers may use more than one type of force to de-escalate a dynamic incident.

For this analysis, types of force were categorized from lowest (**physical or other type of force**), intermediate (**less than lethal force**) and (**handgun drawn**) to highest (**firearms pointed or discharged**), across all officers involved in the same incident. Types of force used can include one or more of:

Aerosol Spray (OC/pepper spray)
Impact Weapon (expandable baton)
Police animal (dog, horse)
Empty Hand Techniques (strike)
Conducted Energy Weapon ("Taser")
Less lethal shotgun (bean bag round)
Handgun Drawn
Firearm Pointed
Firearm Discharged

Use of Force & Accountability



Annual Statistical Report



0

N

N

G

E.

V

N

T

S

Demonstrations



Commercial Premise Checks

Protests / Demonstrations

O

O

N

G

V

N

Search of Persons: Types of Searches & Considerations

